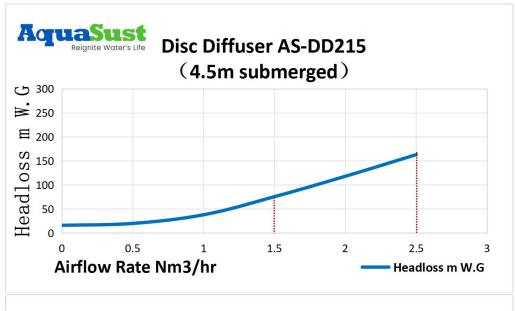
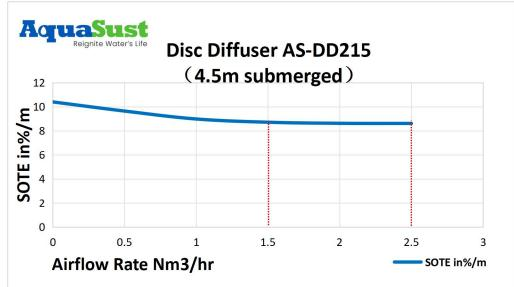
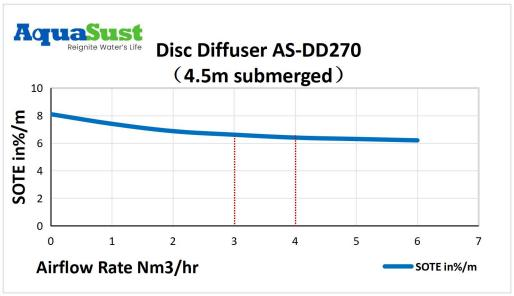
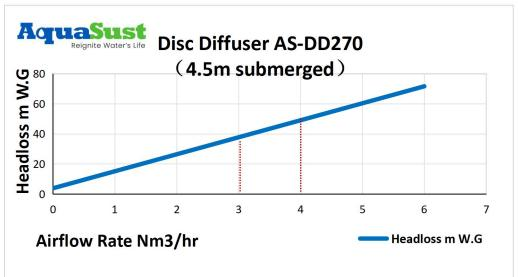
Disc Diffuser SOTE (oxygen transfer efficiency) curve



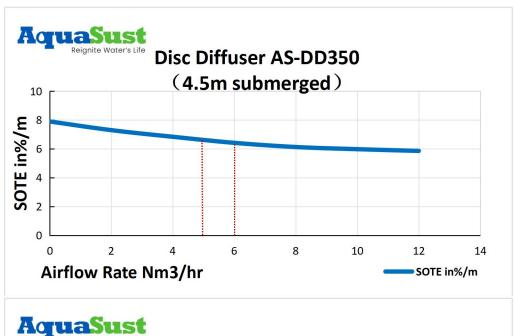


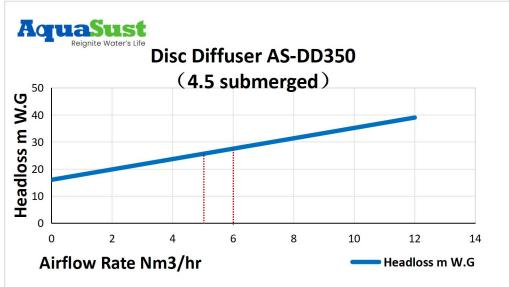
Design Flow	Flow Range	Service Area	Number of perforations	Service Life	SOTE(6m submerged)
1. 5-2. 5 (m3/h)	1. 0-5 (m3/h)	0. 2-0. 64 (m2)	4400 (Pcs)	3 to 7 (years)	≥38%





Design Flow	Flow Range	Service Area	Number of perforations	Service Life	SOTE(6m submerged)
3. 0-4. 0 (m3/h)	1. 5-8. 0 (m3/h)	0. 25-1. 0 (m2)	6600 (Pcs)	3 to 7 (years)	≥38%





Design Flow	Flow Range	Service Area	Number of perforations	Service Life	SOTE(6m submerged)
5. 0-6. 0 (m3/h)	2. 0-12. 0 (m3/h)	0. 4-1. 5 (m2)	11440 (Pcs)	3 to 7 (years)	≥38%