


# **TECHNICAL DATA SHEET**

SAFETY LIGHT CURTAIN SENSOR

Emitter: QZ18/20-340-BA-E Receiver: QZ18/20-340-BA-R



### Contents

- Product application
- Technical data
- Operation and display
- Dimensioned drawings
- Electrical connection
- Wiring diagram
- Accessories













GB/T 19001-2016

Website: www.dadisick.com

Email: sale@dadisick.com

# **Product application**

- A. Light curtain can achieve full protection for the slider can be stopped at any position on the press machine.
- B. The light curtain can only achieve upper dead point protection if the slider can not be stopped at any position on the press machine.
- C. Realize the regional protection for the industry manipulator, injection molding machines, packaging equipment, automation equipment, assembly wires and other dangerous work area.
- D. Used to detect and alarm object.

### **Technical data**

Basic data of Receiver and Emitter

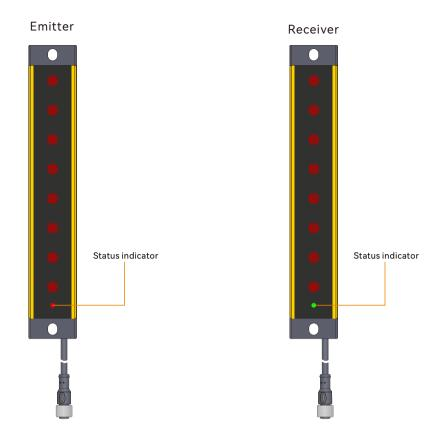
Standard packaging			
Product model	QZ18/20-340-BA-E and QZ18/20-340-BA-R		
Standard configuration	One receiver, one transmitter, two data lines, one right-angle rack, and one t-shaped screw		
Light curtain form	Infrared radiation type		
Application	Standard industrial environment - finger protection		
Features			
Resolution ratio	20mm		
Check the accuracy	28mm		
Number of beams	18		
Protection height	340mm		
Total height	399mm		
Detection distance	30-3000mm		
Response time	≤15ms		
Synchronization	Line synchronization		
Consumption current	≤200mA		
Output mode	1-circuit of PNP, with current of 500mA and voltage below 1.5V, polarity, short circuit and over-cutting protection		
Output status	ON (receiving indicator green light)		
Indicator light	Transmitter: power indicator light (red); receiver: output indicator light on (green), blackout (red)		
Wavelength	850nm		
Type of light	Infrared light (NIR), invisible		
Function	Automatic reset		
Mechanical data			
Overall dimension	17.2*30*399mm		
Housing material	Metal		
Metal shell	Aluminium		
Lens front screen material	Acrylic		
Upper and lower cover materials	ABS reinforced nylon PA66+30% GF		
Environmental data			
Protection grade	IP65		
Resistance to ambient light	Incandescent light: illumination of light-receiving surface 3000Lx; Sunlight: illumination of light-receiving surface 10000Lx		
	Working temperature: − 10~+40 $^{\circ}$ C (but not frozen), storage temperature: − 25 −+55 $^{\circ}$ C		
Ambient temperature	working temperature 10°+40°C (but not mozen), storage temperature 25°+55°C		

Performance data		
Protection circuit	Short circuit protection	
Fiotection circuit	Overvoltage protection	
Supply voltage	24VDC,-2020%	
Maximum current consumption	150mA	
Fuse	2A half time interval	

Output			
Number of safe output circuits (OSSD)	1-circuit		
Туре	Safety circuit output circuit OSSD		
Minimum switch voltage high	18V		
Minimum switch voltage low	2.5V		
Typical switching voltage	22.5V		
Voltage type	DC		
Maximum current load	380mA		
Load inductance	two thousand		
Load capacity	zero point three		
Maximum residual current	0.2mA		
Typical residual current	0.002MA		
Voltage drop	1.5V		
Safety switch output	Connection pin 4, WHITE OSSD 2		
Switching element	Transistor PNP		

Certificate			
CE TÜV	No.E8A 104143 0001 Rev.00		
ROHS certification	No.BSTDG180811032001CC		
CE TYPE 4	No.ICR Polska/VC/HS221214		
UL	No. 4790783741.1-S		
GB/T	No. HIC180327 GB/T 19001-2016 idt ISO 9001:2015		

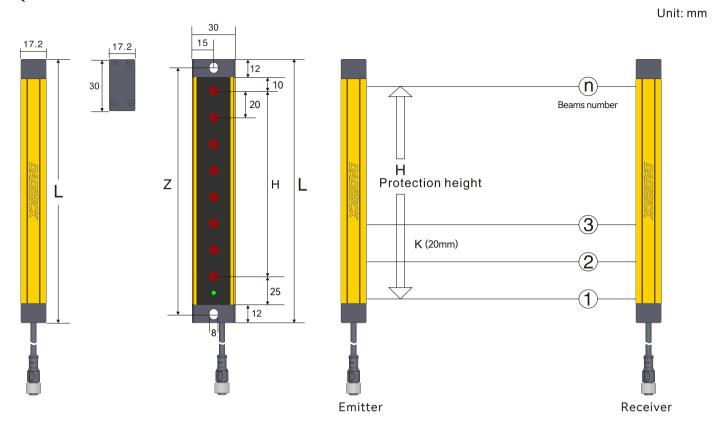
# Operation and display



Normal operation of light curtain	LED Indicator status	Explain
Emitter	Red, always on	Turns on the power
Emittei	Receiver and emitter are red	Receiver and Emitter are not aligned
	Green	All light paths are connected
Receiver	Red	Light path shading
	Lights flashing	Interference or overstep detection range

# **Dimensioned drawings**

# QZ 20mm series



#### Remarks

L:Total length of light screen L=12+10+H+25+12 H:Height of protected area H= (n-1) \* 20

K:Resolution ratio Z=L-11mm

Z:Fixed hole center distance n:Beams number

### QZ 20mm specification list

Resolution Light beam	Protection height (H)	Total height (L)	Product model	Signal output mode		Detection range	
				Outputs	PNP output	3	
	4	60	119	QZ04/20-60	1	PNP	0.3-3m
	6	100	159	QZ06/20-100	1	PNP	0.3-3m
	8	140	199	QZ08/20-140	1	PNP	0.3-3m
	10	180	239	QZ10/20-180	1	PNP	0.3-3m
	12	220	279	QZ12/20-220	1	PNP	0.3-3m
	14	260	319	QZ14/20-260	1	PNP	0.3-3m
20	16	300	359	QZ16/20-300	1	PNP	0.3-3m
20mm (K)	18	340	399	QZ18/20-340	1	PNP	0.3-3m
(10)	20	380	439	QZ20/20-380	1	PNP	0.3-3m
	22	420	479	QZ22/20-420	1	PNP	0.3-3m
	24	460	519	QZ24/20-460	1	PNP	0.3-3m
	26	500	559	QZ26/20-500	1	PNP	0.3-3m
	28	540	599	QZ28/20-540	1	PNP	0.3-3m
	30	580	639	QZ30/20-580	1	PNP	0.3-3m
	32	620	679	QZ32/20-620	1	PNP	0.3-3m

### **Electrical connection**

Electrical interface		
Number of interfaces	2 (receiver and transmitter)	
Туре	M12 connector, 5-pin	
Interface metal	Copper nickel plating	
Plug material	GY384 gray 30P	
Allowable typical conductor section	0.25m <sup>2</sup>	
Maximum link cable	100m	
Maximum allowable cable load	4.9A	
Cable material	PVC	

#### Cable description:

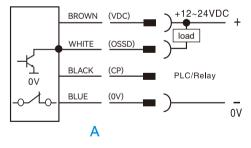


Emitter Wiring diagram				
Pin number	Line color	Name		
1	BROWN 24V DC			
2	BLUE 0V			
3	BLACK CP			
4	WHITE NC			
5 YELLOW		Ground wire		

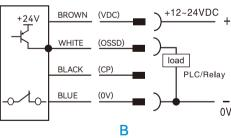
Receiver Wiring diagram				
Pin number Line color Name				
1	BROWN	24V DC		
2	2 BLUE 0V			
3	BLACK	CP		
4	WHITE	OSSD		
5	YELLOW	Ground wire		

### 1. QZ signal output selection (actual output of transistor working normally)

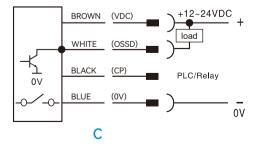
# NPN NC



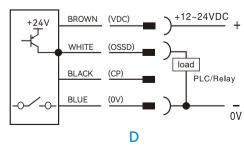
# PNP NC



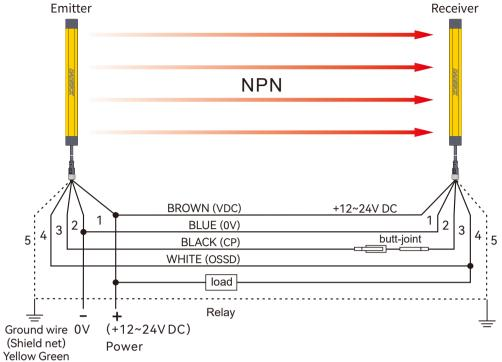
#### **NPN NO**



#### **PNP NO**

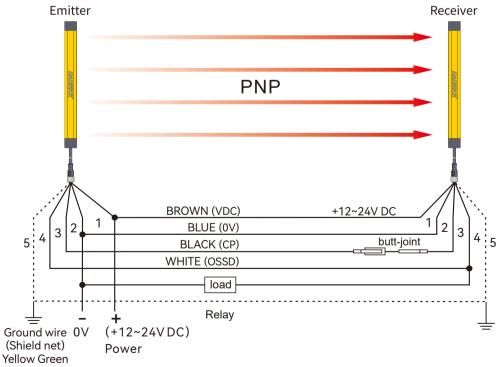


### 2. NPN output wiring diagram



This figure is an example of NPN double output 5-pin wiring.

### 3. PNP output wiring diagram

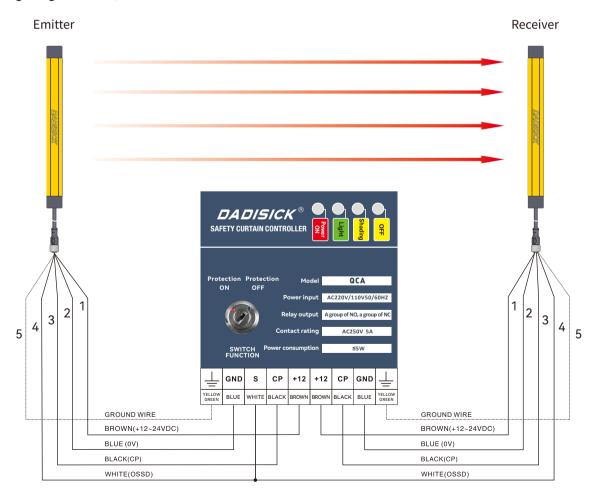


This figure is an example of PNP double output 5-pin wiring.

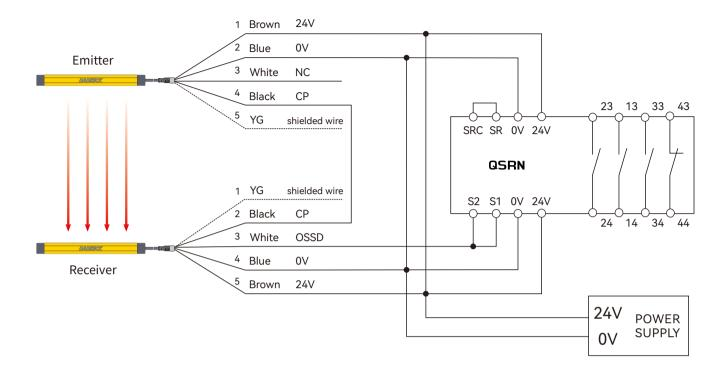
# 4. Selection of safety light curtain controller

Name	Order separately	Model	Descriptions
Built-in controller		QCA	Used to monitor the signal processing of QZ series light curtain, and output one group of NO and one group of NC.
Safety relay	The state of the s	QSRN	QSRN safety relays have three groups of NO and one group of NC, with strong control capabilities. They are suitable for various signal monitoring in industrial places with high safety requirements, including emergency stop signals, safety door opening and closing signals, safety light curtain signals, and two-handed button signals.
Safety relay	Multifunctional switching switch	Ter-A	Equipped with a mode switch, it can be used for most safety components, such as light curtains, safety switches, carpet contacts, two handed switches, etc. Automatic/manual reset paddles for quick configuration. Dual channel monitoring circuit, safe and reliable.
Light curtain relay		QET-1	Output conversion between NC and NO for QZ series light curtain.

### 4.1 Wiring diagram of QCA built-in controller

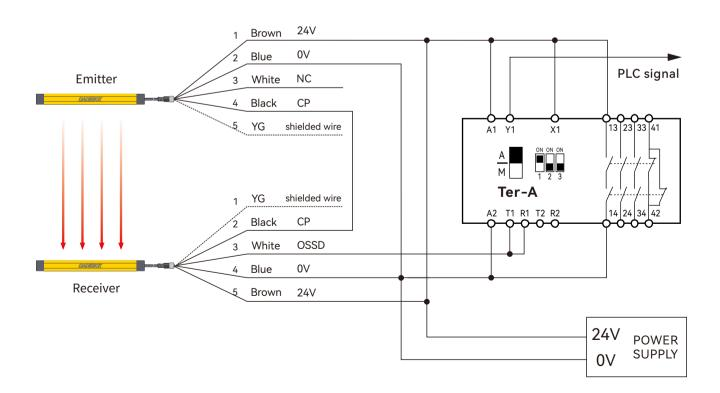


### 4.2 Wiring diagram of QSRN safety relay

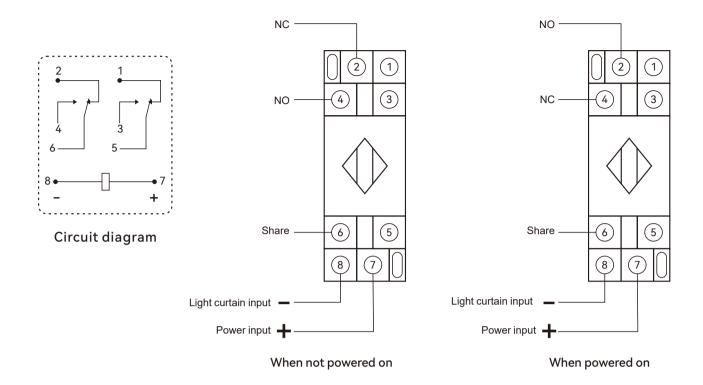


### 4.3 Wiring diagram of Ter-A safety relay

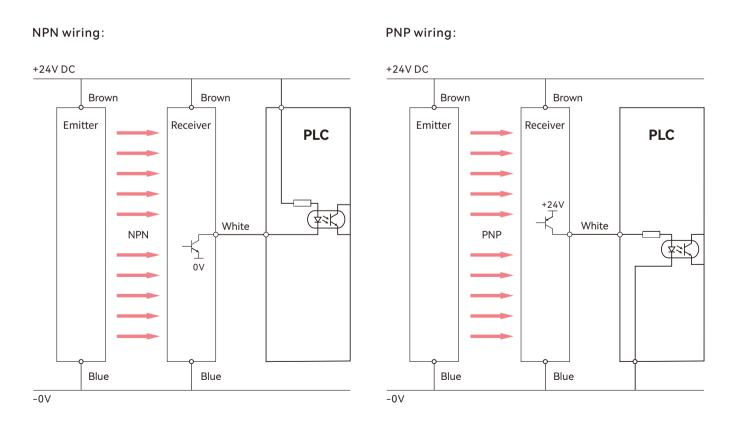
Dual channel light curtain PNP switch safety input, with automatic reset and PLC signal output.




# 4.4 Wiring diagram of QET-1 light curtain relay



# 4.5 Wiring between light curtain and PLC and one-chip computer system



# Accessories



Installation method for fixing hole screws (Original accessories)

