



REPORT NUMBER: 150327002SHF-BP-2 ORIGINAL ISSUE DATE: April 24, 2015

EVALUATION CENTER

Intertek Testing Services Ltd., Shanghai No.7 Building, No. 6958 Daye Road, Fengxian District., Shanghai

RENDERED TO

FUZHOU ROPO BUILDING MATERIALS CO., LTD TIELING INDUSTRIAL ZONE, MINHOU, FUZHOU, FUJIAN, CHINA

PRODUCT EVALUATED

UPVC Awning Window Model: RP001

EVALUATION PROPERTY

Deflection / Span Ratio Test, Operating Force Test, Air Infiltration Test, Water Penetration Test and Ultimate Strength Test

Report of Testing an UPVC Awning Window (Model: RP001) for compliance with the applicable requirements of the following criteria: AS 2047-2014 "Windows and external glazed doors in buildings", AS 4420.2-1996 "Windows—Methods of test, Method 2: Deflection test", AS 4420.3-1996 "Windows—Methods of test, Method 3: Operating force test", AS 4420.4-1996 "Windows—Methods of test, Method 4: Air infiltration test", AS 4420.5-1996 "Windows—Methods of test, Method 5: Water penetration resistance test", AS 4420.6-1996 "Windows—Methods of test, Method 6: Ultimate strength test".

TEST REPORT

"This report is for the exclusive use of Intertek's Client and is provided pursuant to the agreement between Intertek and its Client. Intertek's responsibility and liability are limited to the terms and conditions of the agreement. Intertek assumes no liability to any party, other than to the Client in accordance with the agreement, for any loss, expense or damage occasioned by the use of this report. Only the Client is authorized to permit copying or distribution of this report and then only in its entirety. Any use of the Intertek name or one of its marks for the sale or advertisement of the tested material, product or service must first be approved in writing by Intertek. The observations and test results in this report are relevant only to the sample tested. This report by itself does not imply that the material, product, or service is or has ever been under an Intertek certification program."

1 Table of Contents

1	Table	e of Contents	2				
2	Introd	duction	3				
3	Test	Samples	3				
	3.1.	SAMPLE SELECTION	3				
	3.2.	SAMPLE AND ASSEMBLY DESCRIPTION	3				
4	Testi	ng and Evaluation Methods	4				
	4.1.	DEFLECTION / SPAN RATIO TEST	4				
	4.2.	OPERATING FORCE TEST	4				
	4.3.	AIR INFILTRATION TEST	4				
	4.4.	WATER PENETRATION TEST	4				
	4.5.	ULTIMATE STRENGTH TEST	4				
5	Testi	ng and Evaluation Results	5				
	5.1.	RESULTS AND OBSERVATIONS	5				
6	Conc	lusion	6				
7	Appe	ndix A: Sample Drawings	7				
8	Appe	Appendix B: Test Data10					
9	Revis	Revision Page13					

2 Introduction

Intertek has conducted testing for Fuzhou ROPO Building Materials Co., Ltd on a UPVC Awning Window (Model: RP001) to evaluate Deflection / Span Test, Operating Force Test, Air Infiltration Test, Water Penetration Test and Ultimate Strength Test. Testing was conducted in accordance with AS 2047-2014 specifications and method standards of:

- AS 4420.2-1996 "Windows Methods of test, Method 2: Deflection test"
- AS 4420.3-1996 "Windows Methods of test, Method 3: Operating force test"
- AS 4420.4-1996 "Windows Methods of test, Method 4: Air infiltration test"
- AS 4420.5-1996 "Windows Methods of test, Method 5: Water penetration resistance test"
- AS 4420.6-1996 "Windows Methods of test, Method 6: Ultimate strength test".

This evaluation began on April 10, 2015 and was completed on April 23, 2015.

3 Test Samples

3.1. SAMPLE SELECTION

Samples were submitted to Intertek directly from the client. Samples were not independently selected for testing. Samples were received at the Evaluation Center on March 25, 2015.

3.2. SAMPLE AND ASSEMBLY DESCRIPTION

A full scale sample of UPVC Awning Window (Model: RP001) was provided by the manufacturer that was not weathered nor conditioned.

Table 1 Product Information

Table 11 Toddet Information					
Product Name	UPVC Awning Window				
Model	RP001				
Dimension of Window Frame	1600 mm*1800 mm				
Dimension of Window Sash	Tilt:748 mm*1722 mm; Turn: 748 mm*1722 mm				
LIDVO Destila	Model: AD58				
UPVC Profile	Manufacturer: VEKA Plastics (Shanghai) Co. Ltd.				
	Dimesion: 620 mm×1594 mm				
Glazing	Structure: (5 mm+12 A+5 mm)				
· ·	Supplier: Xinfuxing Glass Co., Ltd.				
Llandorana	Model: EQ8X				
Hardware	Supplier: Roto Frank AG				
Weather Bar	Not Applicable				
Thermal Break	Not Applicable				
Duning	Dimension: 3.5 mm×30 mm				
Drainage	Quantity: 2 pieces				
Gasket	Material: EPDM				
(between leaf and frame)	Supplier: Jiangyin Haida Rubber and Plastic Co., Ltd				
Socient of Class	Material: Neutral Silicone Sealant				
Sealant of Glass	Supplier: HangZhou Zhijiang Silicone CO.,LTD				

The sample ID number was S150327002SHF-002. The drawings of the representative sample were referenced in Appendix A.

4 Testing and Evaluation Methods

4.1. DEFLECTION / SPAN RATIO TEST

The Deflection Test was conducted in accordance with AS 4420.2-1996. The pressure was applied to test specimen in not less than four approximately equal increments until the test pressure was reached; first to the exterior surface (positive) and then to the interior surface (negative). The load duration was held for at least 1 minute at each pressure increment. The test specimen was evaluated for deflection during load, and was evaluated for permanent deflection after differential pressure removed for 2 minutes. According to Section 2.3.1.2 in AS 2047-2014 for Housing, no structure members in a completely assembled and window should deflect by an amount greater than span/250 when the specimen was tested at the serviceability design wind pressure specified in Table 2.1 WINDOW RATING FOR HOURSING in AS 2047-2014.

4.2. OPERATING FORCE TEST

The Operating Force Test was conducted in accordance with AS 4420.3-1996. For the movable leaf of the window, the force was applied at the fixed handle position; and forces to initiate the sash in motion and to maintain the motion should be recorded. The test force should be not greater than the value for windows given in Table 2.2 *OPERATING FORCE FOR TEST* in AS 2047-2014.

4.3. AIR INFILTRATION TEST

The Air Infiltration Test was conducted in accordance with AS 4420.4-1996. The test was performed using positive and negative differential pressures of 75 Pa. The air infiltration rates through the specimen should be determined. The air infiltration should not exceed the value specified in Table 2.3 MAXIMUM AIR INFILTRATION in AS 2047-2014.

4.4. WATER PENETRATION TEST

The Water Penetration Test was conducted in accordance with AS 4420.5-1996. The test specimen was subjected to water spraying uniformly and continuously over the exterior face of the test specimen at a rate not less than 0.05 L/m²·s. At the start of test, the water sprays should operate for 5 minutes with zero air pressure. And then, as for Housing Requirements, the test pressures specified in Table 2.4 *Water Penetration Resistance Test Pressure* in AS 2047-2014 were applied and maintained for 15 minutes with the water sprays still operating. During the test sequence, there should be no uncontrolled water penetration observed.

4.5. ULTIMATE STRENGTH TEST

The Ultimate Strength Test was conducted in accordance with AS 4420.6-1996. As for Housing Requirements, the ultimate strength test pressure specified in Table 2.5 *ULTIMATE STRENGTH TEST PRESSURES* in AS 2047-2014 was increased smoothly and was applied to the test specimen for 10 seconds in both positive and negative direction. The test specimen

should not collapse when subjected to the ultimate strength pressure, and was evaluated for permanent damage after loading.

5 Testing and Evaluation Results

5.1. RESULTS AND OBSERVATIONS

The test results are summarized in Table 2 below. A more comprehensive set of test data is included in Appendix B.

Table 2 Test Results

Test Description	Test Result	Verdict
Deflection / Span Ratio Test	Serviceability design wind pressure: 1600 Pa Rating: N6, C4(General)	Pass
Operating Force Test	Force to Initial Movement: 37.0 N Force to Maintain Movement: 48.6 N	Pass
Air Infiltration Test	+75 Pa: 0.05 L/s⋅m²; -75 Pa: 0.24 L/s⋅m²; Average air leakage rate: 0.15 L/s⋅m² Air Infiltration Level: Low	Pass
Water Penetration Test	Test Pressure: 600 Pa Exposed Rating: N6, C4	Pass
Ultimate Strength Test	Test Pressure: 2000 Pa Rating: N4(General), N3(Corner Windows)	Pass

6 Conclusion

The UPVC Awning Window (Model: RP001) identified in this report has been tested in accordance with Deflection / Span Ratio Test, Operating Force Test, Air Infiltration Test, Water Penetration Test and Ultimate Strength Test requirements as per AS 2047-2014.

The test specimen met the requirements for Rating of N6, C4(General) for Deflection / Span Ratio Test, Air Infiltration Level of Low for Air Infiltration, Exposed Rating of N6 or C4 for Water Penetration Test and Rating of N4(General) or N3(Corner Windows) for ultimate strength test as per AS 2047-2014.

The conclusions of this test report may not be used as part of the requirements for Intertek product certification. Authority to Mark must be issued for a product to become certified.

INTERTEK

Reported by:

Alvin Zhu Engineer

Reviewed by:

Fred Bao

Technical Supervisor

Slvin. 2hu

7 Appendix A: Sample Drawings

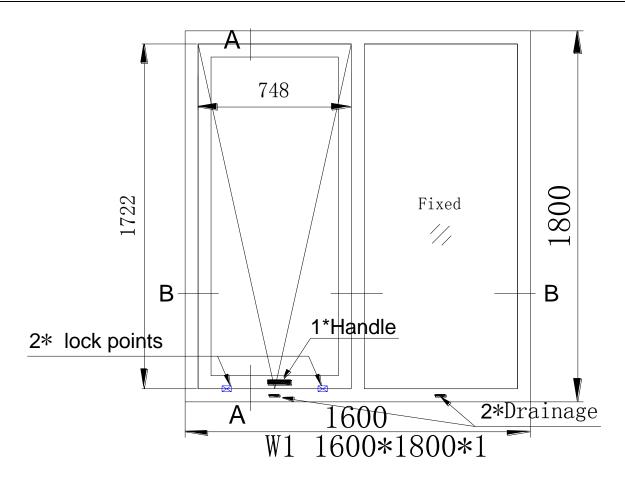


Fig.1 Drawing of Representative Sample

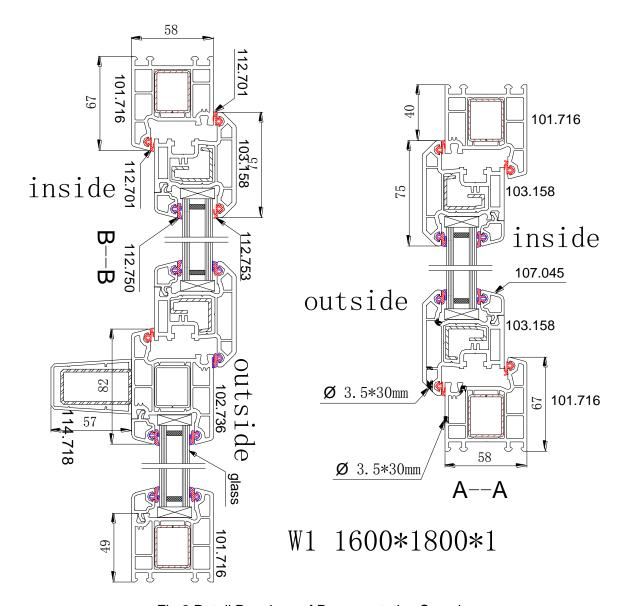


Fig.2 Detail Drawings of Representative Sample

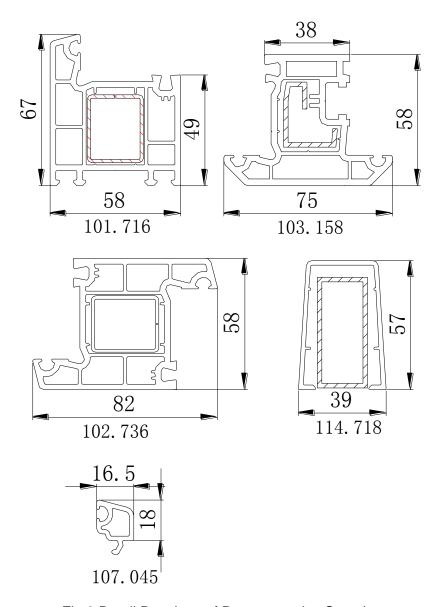


Fig.3 Detail Drawings of Representative Sample

8 Appendix B: Test Data

1. <u>Deflection Test – Test method AS4420.2-1996</u>

- Span length, L(1#~3# on mullion) =1755 mm, L(4#~6# on tilt sash) =700 mm
- Maximum allowable deflection (Mullion) = Span / 250 = 7.0 mm (1#~3#)
 Maximum allowable deflection (tilt sash) = Span / 250 = 2.8 mm (4#~6#)
- Test Pressure (Serviceability design wind pressure), P = 1600 Pa, rating N6, C4 (General).

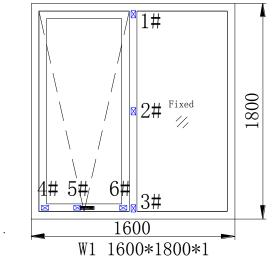


Fig.4 Location of Displacement Measuring Devices

Table 3 Test Data of Deflection Test

Member (mm)		Test	. ,		mm)	Deflection/	Maximum allowable	
Item	Span Length	Pressure (Pa)	1	2	3	Span Ratio	Deflection /Span Ratio	Verdict
	1755	+P/4 = 400	0.1	0.6	0.1	3.0	7.0	Pass
		+2P/4 = 800	0.2	1.4	0.2			
Mullion		+3P/4 =1200	0.4	2.4	0.4			
		+P = 1600	0.6	3.6	0.6			
		0	0.0	0.3	0.1			
	1755	-P/4 = 400	0.1	0.6	0.1	1.0	7.0	Pass
		-2P/4 = 800	0.2	0.7	0.1			
Mullion		-3P/4 =1200	0.2	0.8	0.2			
		-P = 1600	0.4	1.4	0.4			
		0	0.0	0.1	0.0			

Table 4 Test Data of Deflection Test

Member (mm)		Test			mm)	Deflection/	Maximum allowable	Manalia (
Item	Span Length	Pressure (Pa)	1	2	3	Span Ratio	Deflection /Span Ratio	Verdict
		+P/4 = 400	0.2	0.2	0.1		2.8	Pass
		+2P/4 = 800	0.5	0.4	0.1	0.4		
Tilt Sash	700	+3P/4 =1200	0.8	0.7	0.2			
		+P = 1600	1.1	1.0	0.3			
		0	0.1	0.1	0.0			
	700	-P/4 = 400	0.3	0.3	0.2	0.5	2.8	Pass
		-2P/4 = 800	0.5	0.4	0.2			
Tilt Sash		-3P/4 =1200	0.6	0.5	0.2			
Jasii		-P = 1600	1.2	0.9	0.3			
		0	0.1	0.1	0.0			

2. Operating force test – Test method AS4420.3-1996

Table 5 Test Data of Operating Force Test

rable of root para of operating roots root						
Force Type	Force Data	Requirements	Verdict			
To Initial Movement (N)	37.0	160	Pass			
To Maintain Movement (N)	48.6	80	Pass			

3. Air infiltration test – Test method AS4420.4-1996

• Overall area: 2.88 m²

Table 6 Test Data of Air Infiltration Test

	Infiltration rate (positive direction)	0.05 L/s⋅m²
Test pressure of 75 Pa	Exfiltration rate (negative direction)	0.24 L/s⋅m²
	Average air leakage rate	0.15 L/s⋅m²
	Maximum allowable air infiltration	1.0 L/s⋅m²

4. Water resistance test – Test method AS4420.5-1996

There was no water penetration after water sprayed for 15 minutes at 600 Pa. The pressure of 600 Pa for water penetration was requested by the applicant.

Test result: $P_{max} = 600 Pa$

Rating(Exposed): N6, C4

5. <u>Ultimate strength test – Test method AS4420.6-1996</u>

Required ultimate strength test pressure: 2000 Pa Rating: N4 (General) or N3 (Corner Windows)

Test result:

The window was not collapsed when subjected to ultimate strength of 2000 Pa (N4 (General) or N3 (Corner Windows)).

No significant breakage, permanent deformation or operational malfunction after ultimate strength was released.

9 Revision Page

Revision No.	Date	Changes	Author	Reviewer
0	April 24, 2015	First issue	Alvin Zhu	Fred Bao

END OF DOCUMENT