

RIYANG

ARMOR 1200i/48i



Riyang ARMOR 1200i/48i is a high-performance fusion welding machine with trailer mobility, designed to excel on construction sites. It boasts a welding range from 630mm to 1200mm or 24" to 48", adhering to ISO21307 and ASTM F2620 high-force standard. With a fully automated system featuring SIEMENS PLC technology, ARMOR 1200i/48i ensures precision and reliability. This machine guarantees strength and accuracy for all your high pressure welding needs.

FEATURES

and unloading pipe

	pivoting heating plate with protection frame ted shield. Heating element is changeable
--	---

- Hydraulic pivoting high capacity trimmer driven by electric motor

 Removable machine chassis for in-ditch use
- Removable 4th jaw for enhanced convenience in fusing prefabricated fittings onto the pipe during fusion
- Hydraulic pipe lift on both sides aimed in loading

 Rugged outriggers for stability
- Mydraulic clamping

 Data logger (PEWELDBANK) is compatible (manual version)
- Removable control panel with data-logging, memory up to 30000 welding reports; USB port for welding data download / firmware upgrade

 Easy welding procedure achieved by operator just pressing the button







PARAMETER

MODELS

902306120, ARMOR 1200i 902306048, ARMOR 48i 902307120, ARMOR 1200

902307048, ARMOR 48

Automatic, High Force, 220/380V, 50/60Hz, 3 Phase

Manual, High Force, 220/380V, 50/60Hz, 3 Phase

CABACITY	

Welding Range 630mm-1200mm, 24" IPS - 48" IPS

Inserts Type Multi aluminum inserts

POWER

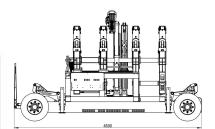
Heater	24 kW
Trimmer	4 kW
Hydraulic Motor	11 kW


HYDRAULIC

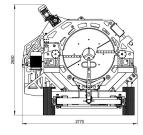
Sytem Pressure	180 Bar (2610 PSI) Max.
Hydraulic Reservoir Capacity	95 Liters (25 Gallons)

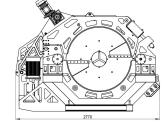
CHASSIS

Frame	Welded steel tube construction
Front Axle	Articulating
Tires	High-flotation inflatable tires
Transportation	Pulled via towing ring
Machine Carriage	Removable









WEIGHT

Machine	9350 Kg (20570 lbs.), including inserts
Shipping	9350 Ka (20570 lbs.), including inserts

DIMENSION

Machine	4500mm x 2770mm x 2650mm 177" x 109" x 104"
Machine Carriage	2567mm x 2770mm x 2190mm 101" x 109" x 86"
Shipping	4500mm x 2770mm x 2650mm 177" x 109" x 104"

OPTIONAL CONFIGURATION

Inserts	
Stub End Device	
Mobile Support Roller	
Data Logger	Compatible with manual version