Product Specification---Bluetooth Speaker

Vision CSR4.0 Model: BTS-JM53

Good Bass Sound Bluetooth Speaker with table stand



Contents

Selling Point	2
In the Box	2
Specification	3
Product Picture	3
Different Color	4
Function	4
Support Multi Format Music Playing	5
Power	5
Product Applications Scenarios	6
Bluetooth Speaker Controls	6
Charging Bluetooth Speaker	7
Talking a call - Speakerphone mode	7
Connecting your speaker to smartphones and other devices	8
Warranty & Certification	8

Product Specification

Selling Point

•Good Bass Sound Bluetooth Speaker with table standµphone

Bluetooth Speaker with table stand

- Speaker output:3W*2
- Bluetooth Audio Streaming

Streams music wirelessly from any Bluetooth device

- Speakerphone functionality
- 1 USB charging cable/audio cable/ OTG cable included

In the box

- · BTS-JM53 Good Bass Sound Bluetooth Speaker with table standµphone
- · Micro USB charging cable
- · Audio cable
- · OTG cable



Product Specification

Specifications

Material	ABS+Rubber
Rating power	2*3W
Bluetooth Version	CSR4.0
Battery:	1pc 1000mAh
Control mode:	Key buttons, ON/OFF
Product size	16.5*8*2.6 cm
RF Range	up to10 Meters
Voltage:	5V+/-0.5V via Mini USB Port
Working mode	Bluetooth/AUX
Product Picture	

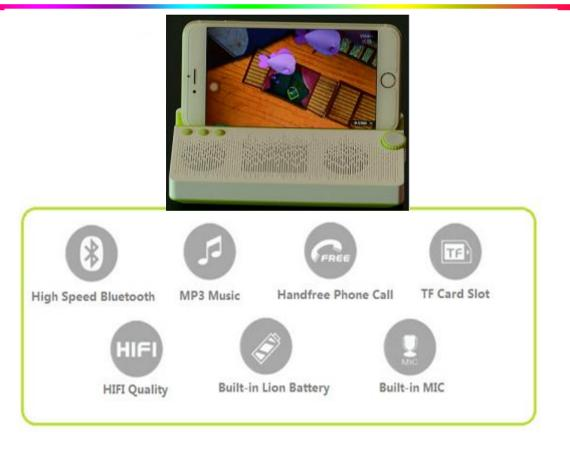


Product Specification

Different Color

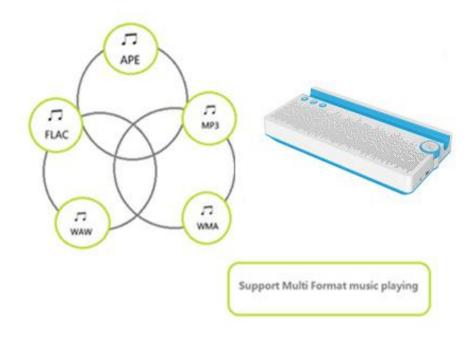


Product Function



Product Specification

Support Multi Format music playing



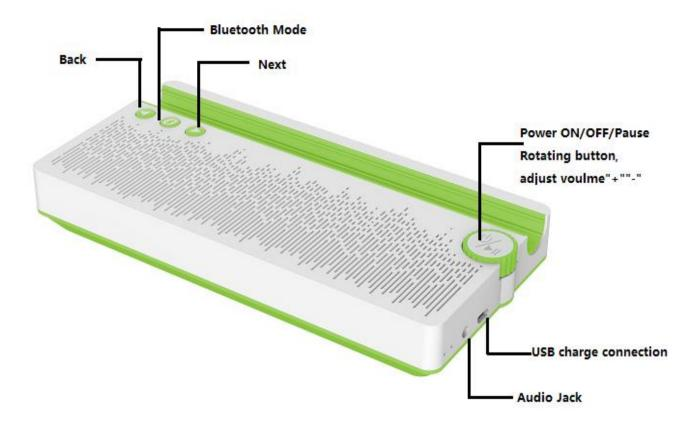
Power

- Up to 5 hours continuous play
- Built in lithiumion rechargeable battery
- Charged via USB

Product Applications Scenarios



Product specification



Charging Bluetooth Speaker

- Connect the Micro-USB charging cable to the speaker and to the supplied USB port
- USB cable connect with Computer or power device with USB port
- The LED blinks red during charging.
- The LED glows solid green once the battery is fully charged

Product specification Bluetooth speaker model BTS-JM53 Page 6

Talking a call - Speakerphone mode

• Bluetooth speaker can act as a very high quality speakerphone for your cell phone smartphone, You can receive and end calls and manage a call hold.

• If you take a call on your phone when it is connected to the speaker, You'll hear it ringing through the speaker.

- Speak voice response commands through the speaker's microphone.
- Clik + or raise or lower the volume.
- Click the action button to cancel voice response mode.

Intelligent bluetooth hands-free calls

A key answer the phone

High Sound Quality



Product specification

Bluetooth speaker model BTS-JM53 Page 7

Connecting your speaker to smartphones and other devices

• Connect to Bluetooth Speaker either through its audio input jack or through a Bluetooth wireless link. Only one of these inputs can be active at a time.

· Connect one end of a 3.5 mm audio cable to your

Fugoo Bluetooth Speaker's audio input jack, then connect the other end to the headphones jack of your audio device.

• The LED glows blue and a voice prompt says, "Disconnected. Bluetooth off.Connected".

• Plugging an audio cable into the speaker's audio input jack turns off the Bluetooth wireless link, to save power and maximize battery life.



Warranty & Certification

Six month warranty

CE, R&TTE, CE EMC, CE LVD, ROHS

Product specification