Enjoy Music, Enjoy Life

Product Specification---Bluetooth Speaker

Vision 3.0 Model: BTS-JM37

Mini wireless rechargeable handsfree speakerphone



Contents

Selling Point	2
In the Box	2
Specification	3
Product Picture	3
Different Color	4
Function	4
Support Multi Format Music Playing	5
Power	5
Product Applications Scenarios	6
Bluetooth Speaker Controls	6
Talking a call - Speakerphone mode	7
Connecting your speaker to smartphones and other devices	8
Warranty & Certification	8

Product Specification

Selling Point

- Handsfree profile feature
- Speaker output: 3 watts
- BIG wireless sound
- Bluetooth Audio Streaming
- Streams music wirelessly from any Bluetooth device
- Speakerphone functionality
- •1 USB charging cable included

In the box

- · BTS-JM37 Mini wireless rechargeable handsfree speakerphone
- · Micro USB charging cable
- · 280mAh lithium battery





Specifications

Material	ABS Plastic
Bluetooth Version	3.0+EDR
RF Range	10 Meters
Rating power	3W
Working mode	Bluetooth
Battery	1pc 280mAh
Control mode	Key buttons, ON/OFF
Weight	36.3g
Product size	36*36*38mm
Voltage	5V+/-0.5V via Mini USB Port

Product Picture

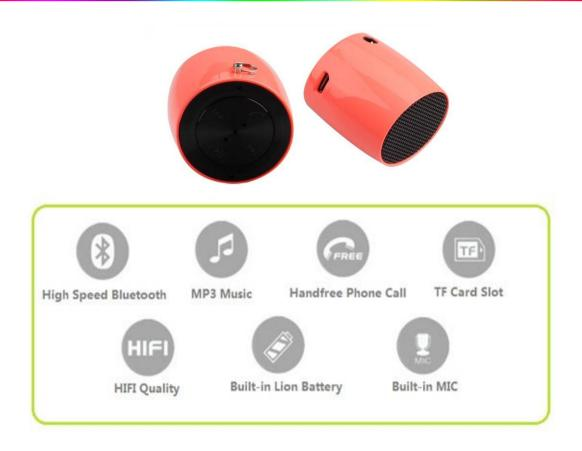


Product Specification

Different Color



Product Function



Support Multi Format music playing



Power


- Up to 2 hours continuous play
- Built in lithiumion rechargeable battery
- Charged via USB

Product Applications Scenarios



Product specification

Bluetooth Speaker controls



Product specification

Bluetooth speaker model BTS-JM37 Page 6

Talking a call - Speakerphone mode

• Bluetooth speaker can act as a very high quality speakerphone for your cell phone smartphone, You can receive and end calls and manage a call hold.

• If you take a call on your phone when it is connected to the speaker, You'll hear it ringing through the speaker.

- Speak voice response commands through the speaker's microphone.
- Clik + or raise or lower the volume.
- Click the action button to cancel voice response mode.

Intelligent bluetooth hands-free calls

A key answer the phone



Product specification

Connecting your speaker to smartphones and other devices

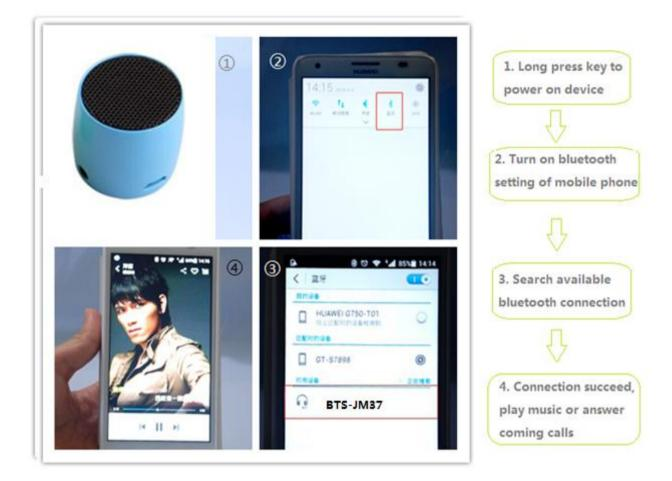
• Connect to Bluetooth Speaker either through its audio input jack or through a Bluetooth wireless link. Only one of these inputs can be active at a time.

• Connect one end of a 3.5 mm audio cable to your

Fugoo Bluetooth Speaker's audio input jack, then connect the other end to the headphones jack of your audio device.

• The LED glows blue and a voice prompt says, "Disconnected. Bluetooth off.Connected".

• Plugging an audio cable into the speaker's audio input jack turns off the Bluetooth wireless link, to save power and maximize battery life.



Warranty & Certification

Six month warranty

CE, CE EMC, CE LVD, RoHS

Product specification